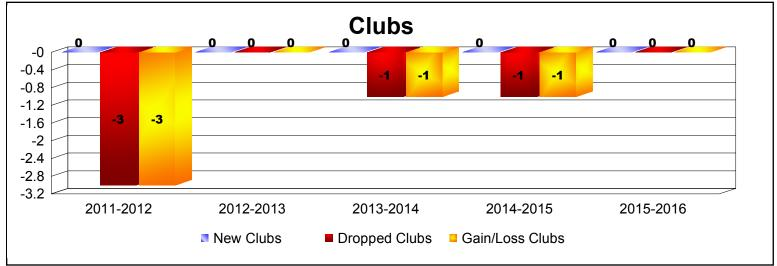
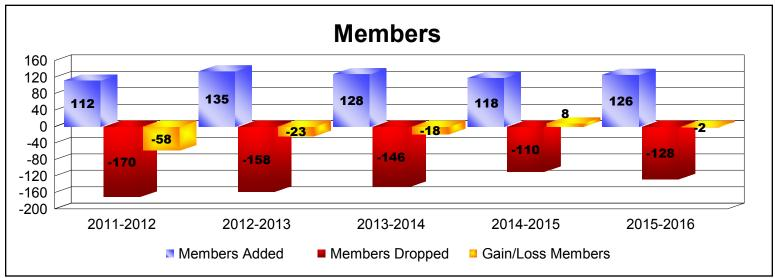
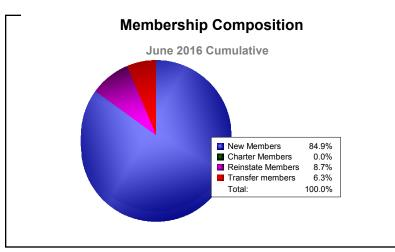
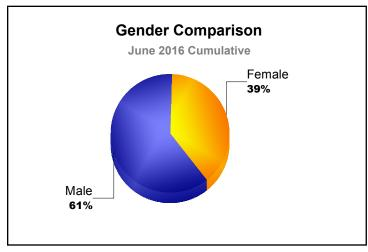
District A 5 ONTARIO As of June 2016 Cumulative

Year	New Clubs	Dropped Clubs	Gain/ Loss Clubs	New Members	Charter Members	Reinstate Members	Transfer Members	Total Member Added	Total Members Dropped	Gain/ Loss Members
2011-2012	0	-3	-3	92	0	6	14	112	-170	-58
2012-2013	0	0	0	109	0	12	14	135	-158	-23
2013-2014	0	-1	-1	107	1	7	13	128	-146	-18
2014-2015	0	-1	-1	109	0	3	6	118	-110	8
2015-2016	0	0	0	107	0	11	8	126	-128	-2
Average	0	-1	-1	105	0	8	11	124	-142	-19









MBR0065 Page 1 of 2 9/15/2016 10:41:53AM

District A 5 QUEBEC As of June 2016 Cumulative

Year	New Clubs	Dropped Clubs	Gain/ Loss Clubs	New Members	Charter Members	Reinstate Members	Transfer Members	Total Member Added	Total Members Dropped	Gain/ Loss Members
2011-2012	0	0	0	0	0	0	0	0	0	0
2012-2013	0	0	0	0	0	0	0	0	-2	-2
2013-2014	0	0	0	0	0	0	0	0	0	0
2014-2015	0	0	0	0	0	0	0	0	0	0
2015-2016	0	0	0	0	0	0	0	0	0	0
Average	0	0	0	0	0	0	0	0	0	0

